Sentronic^{PLUS} | 614 Series

Proportional Technology





服务热线:4006-918-365 网址:http://www.ivalve.cc 传真:(86-**5) // FRSON** Email:sales@bechinas.com


Sentronic^{PLUS}

Sentronic PLUS is a digitally operated pressure regulator valve. This valve accurately adjusts pressure, flow, force, speed, and linear or angular positions. All orifices have the same diameter for short response times whether increasing or exhausting pressure. The valve components are designed to provide control at an extremely low hysteresis.

Sentronic PLUS regulates pressure up to 725 psi (50 bar) and can be used in potentially explosive atmospheres according to ATEX Directive 94/9/EC.

With the Data Acquisition Software (DaS) and the RS232 interface, it is now possible to optimally adjust the valve's control parameters to a specific application. The scope function allows you to log and read out the system's response in real time.

The DaS capabilities streamline the development process and identify application-specific problems at an early stage. Saved control parameters can be loaded at any time and used as a reference for maintenance and error detection. Saved parameters can also be used for future production so that valves are factory-set to a specific application.



Visit our website 就知经如此的LCS

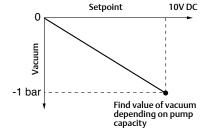
传真:(86-532)585-10-365 Email: sales@bechinas.com

All Sentronic valves are tested before leaving our manufacturing facilities. Each valve is provided with a test certificate showing all the test results.



Advantages

- Minimum hysteresis
- Quick response times
- Very high sensitivity
- Standard 50 μm filtration
- No constant air consumption
- Analog command signal
- Analog feedback output
- PC communication
- Digital Control
- · Easy change of control parameters



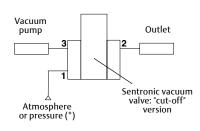
Vacuum Control Options

Sentronic valves can be used or applications where pressure and vacuum control is required. For instance, for testing the strength of piping, for testing car brake amplifiers, etc.

3 versions are available:

V1 "Shut-off" version

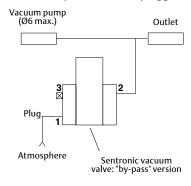
The valve is connected between the vacuum pump and the system to be regulated as shown in the diagram below. As long as the level of vacuum is not reached, the Sentronic PLUS valve allows free flow between the pump and the load system. When the setpoint is reached, the valve closes the circuit and no more air is consumed. In the event of leakage of the load system, the valve provides regulation by reconnecting the volume to the vacuum pump. When the setpoint is switched off, the valve breaks the vacuum by connecting the volume to atmosphere. When the 24 VDC is switched off, the valve connects the outlet to maximum vacuum.



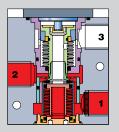
V2 "By-pass" version

The vacuum pump operates continuously and the Sentronic PLUS is installed in a branch to regulate the level of the vacuum in the load system as a function of the setpoint by allowing a variable rate of air at atmospheric pressure to enter the system.

In this case, port 3 must be plugged.

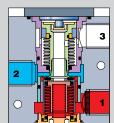


Operating Principle



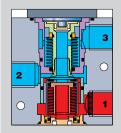
Increasing Pressure The pressurization piston

is operated and the flow from port 1 to port 2 is released.



Exhausting Pressure

The exhaust piston is lifted and the flow from port 3 to port 2 is released.

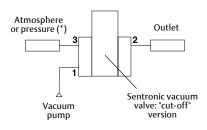


Maintaining Pressure

The exhaust piston is in its central position: the flow between port 2 and port 1 or port 3 is blocked.

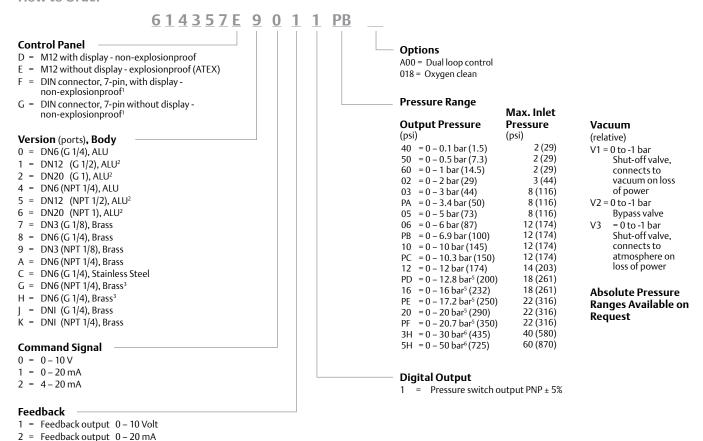
V3 "Shut-off" version

Version V3 has the same function as version V1, but connects the outlet to atmopshere on loss of power. There is no current to the proportional coil when zero vacuum is commanded.



*To accelerate vacuum control, it is possible to apply pressure (max. 2 bar) instead of atmospheric pressure to port 1 in the V1 Shut-off version or to port 3 in the V3 Shut-off version

How to Order



3 = Feedback output 4 - 20 mA 4 = Feedback input 0 - 10 Volt⁴ $5 = Feedback input 0 - 20 \text{ mA}^4$ 6 = Feedback input 4 – 20 mA⁴

网址:http://www.ivalve.cc

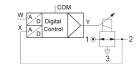
传真:(86-532)585-10-365 Email: sales@bechinas.com

¹ 7-pin DIN connector allows crossover from 833-354 or 601 Series legacy analog Sentronic version; ships with field installable connector. ² Up to max. 12 bar ³ Only for pressure ranges from 30 to 50 bar ⁴ Feedback input is needed for dual loop units

⁵ Only for DN1, DN3 & DN6 Only for DN6 body type G or H. Other versions available on request.

Sentronic PLUS Electronic Pressure Regulator

Sentronic PLUS is a 3-way proportional valve with digital control. Its construction allows the valve to be used in potentially explosive atmospheres according to ATEX Directive 94/9/EC. The valve also has pressure ranges from 1.5 psi to 725 psi. The Data Acquisition Software (DaS) that comes with Sentronic PLUS can be used to adjust the valve's control parameters to a specific application. Command signal, feedback signal and control parameters can be viewed in real time and adjusted as required for an application. Settings can be saved and loaded at any time for reference or diagnostics. Sentronic PLUS can be configured for dual loop control of process variables such as flow, force, speed, RPM, and temperature.





Fluids	Ambient Temperature	Body	Internal Parts	Seals
Air or neutral gas, filtered at 50 µm, condensate-free, lubricated or unlubricated	0°C to 60°C (32°F to 140°F)	Aluminum	Stainless steel and brass	NBR (nitrile) and FPM (fluoroelastomer)

General Valve Information	
Fluid Temperature	0 °C to 60 °C (32 °F to 140 °F)
Command Signal- analog	0 – 10 V (impedance 100 KΩ), 0 - 20 mA/4 - 20 mA (impedance 250 Ω)
Ports	1/8, 1/4, 3/8 (NPT or GTap)
Construction	Direct-operated Poppet Valve
Hysteresis	1% of span
Linearity/ pressure measurement	± 0.5% of span
Repeatability	± 0.5% of span
Explosion Safety	
Safety code	⑤ II 3D Extc IIIC T135°C Dc X, ⑥ II 3G EX ec IIC T4 Gc X, 0 ≤ Ta ≤ = 50°C

Electrical Characteristics						
Nominal Diameter DN (mm)	Voltage *	Max. Power (W)	Max. Current (mA)	Insulation Class	Degree of Protection	Electrical Connection
1	24 VDC = ± 10%	12	500	F	IP65	5-pin M12 connector or 7-pin DIN connector
3	24 VDC = ± 10%	12	500	F	IP65	5-pin M12 connector or 7-pin DIN connector
6	24 VDC = ± 10%	241	1000¹	F	IP65	5-pin M12 connector or 7-pin DIN connector
12	24 VDC = ± 10%	34	1400	F	IP65	5-pin M12 connector or 7-pin DIN connector
20	24 VDC = ± 10%	44	1800	F	IP65	5-pin M12 connector or 7-pin DIN connector

^{*} Max. ripple: 10%

¹ For DN6, brass version G or H/1.8A, 44W

Specifications				
Ø	Ø Orifice DN	Flow		
Ports	(mm)	C _v Flow Factor (K _v Nm³/h)	at 6 Bar (l/min - ANR)	
1/8 NPT or GTap	1	0.032 (0.028)	30	
1/8 NPT or GTap	3	0.21 (0.18)	210	
1/4 NPT or GTap	6	0.70 (0.60)	700	
1/2 NPT or GTap	12	1.39 (1.20)	1400	
1 NPT or GTap	20	5.57 (4.80)	5600	

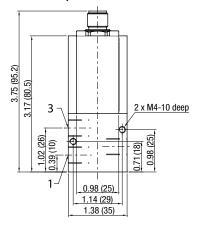


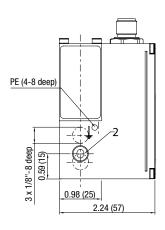
专真:(8**F,M,F,B,F,S,S,N** Fmail:sales@bechinas.com

Dimensions: inches (mm)

1/8 NPT or GTap (DN1 and DN3)

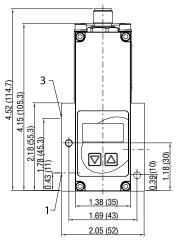
Weight: 0.55kg (1.21lbs)

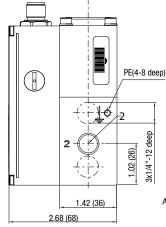




1/4 NPT or GTap

Weight: 0.85kg (1.87lbs)

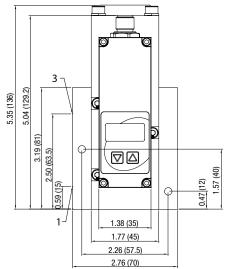


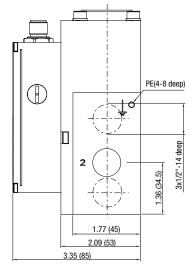


A) Thread M5 - depth 10 (on opposite side); tapped through-hole for M4 screw.

1/2 NPT or GTap

Weight: 1.65kg (3.64lbs)





A) Thread M5 - depth 10 (on opposite side); tapped through-hole for M4 screw.

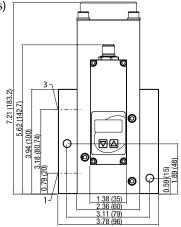
网址:http://www.ivalve.cc

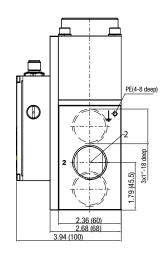
传真:(86-532)585-10-365 Email: sales@bechinas.com

Dimensions: inches (mm)

1 NPT or GTap

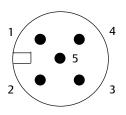
Weight: 3.40kg (7.50lbs)





A) Thread M8 - depth 15 (on opposite side); tapped through-hole for M6 screw.

Connector Pin Out



Pin	Description
1	+24 VDC Supply
2	Command Signal
3	+0 VDC Common (Supply)
	+0 VDC Common (Command Signal)*
4 Analog output (Feedback) 5 Digital output (Pressure switch)	

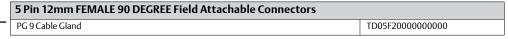
^{*} A 6-wire cable with separate common for the command signal is used for cable lengths over 2m to minimize the voltage drop for the command signal.

Accessories



	5 Pin 12mm FEMALE Straight Field Attachable Connectors	Model Number
•	PG 9 Cable Gland	TC05F20000000000







	Micro Female 5 Pole Straight 6 Wire 24 AWG, Shielded			
-	3 Meter	TC0503MMS000671Y		
	5 Meter	TC0505MMS000671Y		



Micro Female 5 Pole 90 Degree 6 Wire 24 AWG Euro Color Code, Shielded		
3 Meter*	TD0503MMS000671Y*	
5 Meter*	TD0505MMS000671Y*	

PC Software & Cable Connectors	Model Number
DaS Light: Data Acquisition Software for Sentronic ^D - basic parameters - free download at Emerson.com/AVENTICS; full version upon request	Website download
DaS Expert: Data Acquisition Software for Sentronic D - full parameters	Consult Factory
Parameter adapter USB, 1m cable (this connector or 88100732 required for DaS software usage)	N50930300100000
RS 232 cable converter; 2m cable with 9-pin Sub-D	88100732

^{*} Do not use with the 1" Sentronic PLUS

