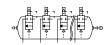


# ALUMINIUM TANK SYSTEM 6" (Ø160)

NC .



2/2 Series **355B** 

# **FEATURES**

- Tank system using aluminium profile and end covers with CE approval according to Pressure Equipment Directive 2014/68/EU, modules B1+D
- For use in dust collector applications requiring high flow capacity and accurate process control
- Full immersed valve system with thermoplastic polyester elastomer (TPE) piston/ diaphragm design offers highest peak pressure and best flow performance
- The high quality piston/diaphragm guarantees a long operating life and a large temperature range
- Possibility to apply different combinations of pitch distances and up to 24 valves
- Easy to connect to other tank systems. Service connections for different accessories such as: filter regulator, pressure gauge, safety valve and automatic/manual drain valve
- Several blow pipe connections available, such as: push-in, hose or male or female threaded
- Tanks are available in a direct control valve version with a selection of coil systems and voltages or as a remote control, single piston/diaphragm version for external pilot valves or pilot boxes
- The integral operators are provided with epoxy moulded F-class coils. Various optional waterproof and explosionproof solenoids for use in potentially explosive atmospheres according to Directive ATEX 2014/34/EU, Zones 21+22 can be mounted



#### **GENERAL**

Pressure inlet connection ISO 228/1, G 1" female min. 0,3, max. 8,5 bar

Safety pressure 12,2 bar

Flow rate Kv 23,3 = 384 l/min Ambient temperature range -20°C to +85°C

**Tank System** 

**volume**  $0,200 \text{ dm}^3 / \text{ cm}$ 

recommended min. tank volume 15 dm<sup>3</sup>

min. pitch distance end cap 110 mm; between valve 120 mm

maximum length 3000 mm

The tank system can be mounted in any position without affecting operation

fluids (*)	temperature range (TS)	seal materials (*)	
air	-20 to +100 °C	TPE (thermoplastic polyester elastome	

# **CONSTRUCTION**

TankAnodised aluminium profile EN AW-6060 T66Valve, outlet adapterDie-cast aluminium GD-ALSi12 to EN 1706End capsDie-cast aluminium GD-ALSi12 to EN 1706

Spring Stainless steel
Plugs PA (polyamide)
Sealings & disc NBR (nitrile)
Screws Steel 8.8
Diaphragm TPE
Shading coil Copper

#### **ELECTRICAL CHARACTERISTICS**

Coil insulation class F

Connector Spade plug (cable Ø 6-10 mm)

Connector specification 3 x DIN 46244
Electrical safety IEC 335
Standard voltages DC (=): 24V

Standard voltages
(Other voltages and 60 Hz on request)

DC (=): 24V
AC (~): 24V - 120V - 230V / 50 Hz

		nominal power ratings					replacement coil	
coil type	inrush ~	holding ~		hot/cold =	temperature range (TS)	protection	~	=
	(VA)	(VA)	(W)	(W)	(°C)		230 V/50 Hz	24 V DC
XM5-FB	14,5	11	6,3	-	-20 to +85	moulded IP65	400127-217	-
XM5-FI (1)	-	-	-	15 / 22			=	400127-642

(1) Intermittent duty, Relative Duty Time is 10%. Max. on time 1 min.

青岛秉诚自动化设备有限公司 地址:中国·青岛市重庆南路99号海尔云街甲3号楼<sub>7</sub>F 服务热线:4006-918-365 网址:http://www.ivalve.cc

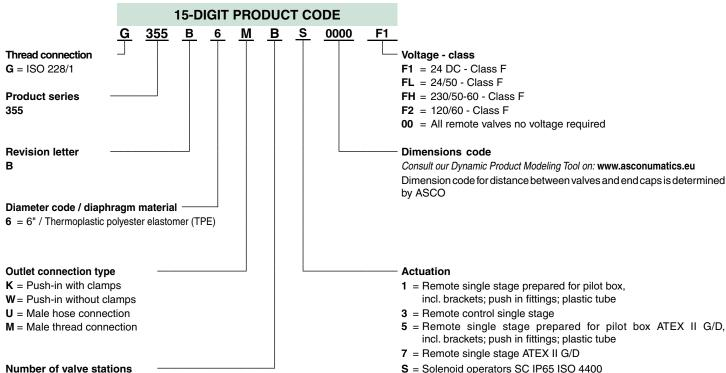
传真:(86-532)585-10-365 Email:sales@bechinas.com

All leaflets are available on: www.asconumatics.eu



# **ALUMINIUM TANK SYSTEM**

#### **HOW TO ORDER**



**1** = 1

A = 10

B = 11

C = 12

**D**= 13

E = 14

F = 15

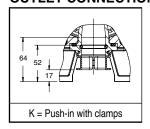
G = 16H = 17

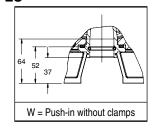
Q = 24

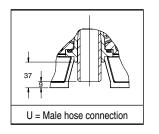
- **D** = Solenoid operators SG ATEX 3D
- N = Solenoid operators NF ATEX 2G/D
- E = Solenoid operators EM ATEX 2G/D
- P = Solenoid operators PV ATEX 2G/D
- F = Solenoid operators EF NEMA 7+9 ICS-6 ANSI

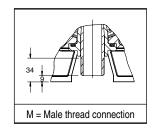
For more technical information see catalogue page "OPERATORS"

### **OUTLET CONNECTION TYPES**









60062GB-2013/R01 Availability, design and specifications are subject to change without notice. All rights reserved.

服务热线:4006-918-365 网址:http://www.ivalve.cc

传真:(86-532)585-10-365 Email: sales@bechinas.com

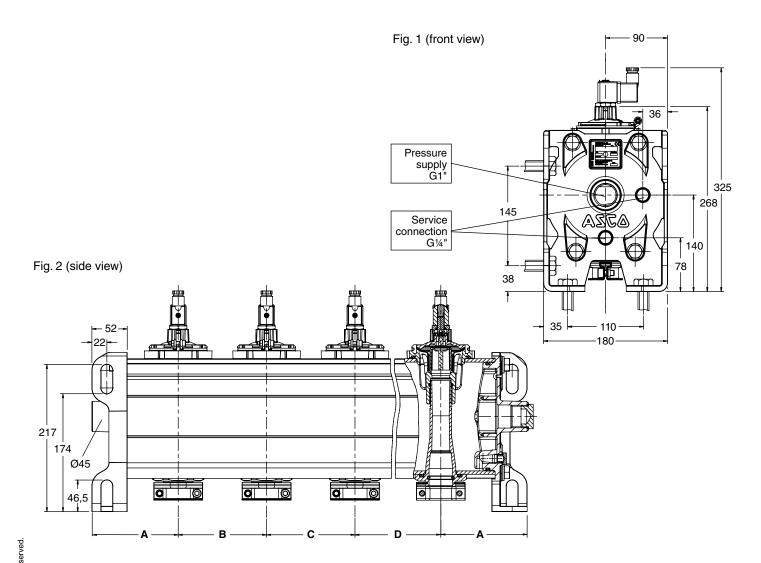


#### **ORDERING INFORMATION**

DIMENSIONS (mm), WEIGHT (kg), VOLUME (I)

### Solenoid operated valve system

including spade plug connector ISO 4400, IP65, IEC 335



Example I: Dimension code for a 24 DC tank system with push-in outlet and 4 solenoid operated valves with built-in silencers:

Total dimension580 mmWeight13 kgVolume9 l

Order number G355B6W4S0017F1

For assistance please consult our website: www.asconumatics.eu

60052GB-2013/R01 Availability, design and specifications are subject to

change

传真:(86-532)585-10-365

Email: sales@bechinas.com

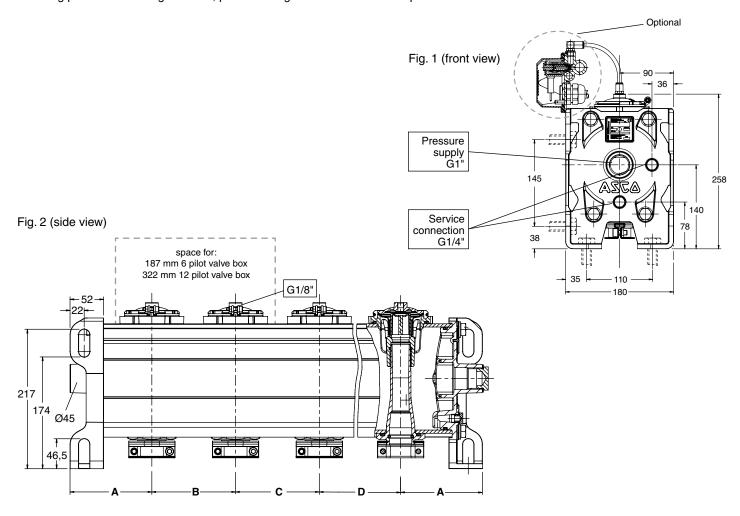


#### **ORDERING INFORMATION**

**DIMENSIONS** (mm), **WEIGHT** (kg), **VOLUME** (l)

# Remote operated valve system prepared for pilot box

including pilot box mounting brackets, push-in fittings and tubes for G 1/8" pilot box series 110



# Example II: Dimension code for a 4 remote operated valve tank system prepared for pilot box with clamp outlet:

Start distance min. 110 mm Standard pitch # valve = min. 120 mm **End distance** min. 110 mm A =

**Total dimension** 580 mm 14 kg Weight Volume

Order number G355B6K41001800

For technical information on ASCO pilot boxes see catalogue series 110 For assistance please consult our website: www.asconumatics.eu

Availability, design and specifications are subject to change without notice. All rights reserved 60062GB-2013/R01

服务热线:4006-918-365 网址:http://www.ivalve.cc 传真:(86-532)585-10-365 Email: sales@bechinas.com



#### **OPTIONS**

- · Special customised executions
- Pilot boxes containing 2 to 12 pilot valves
- Separate pilot valves can be equipped with explosionproof solenoids for hazardous locations according to "ATEX" (CENELEC) and national standards
- Separate Quick Mount clamps for outlet connection; kit number: C132-679

#### **INSTALLATION**

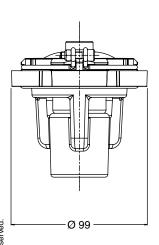
- The tank system can be mounted in any position without affecting operation using the brackets
- Pipe connection identifier is: G = according to ISO 228/1 or Ø for other outlet connections
- For Quick Mount types tightness is achieved by the O-ring sealing on the pipe (1" = Ø33,2 to 34,2) according to ISO 4200
- When connecting piping or tubing to the G1/8 connection in the valve bonnet, the remote ASCO pilot valve should be
  mounted as close as possible to the main pulse valve. Connection tubing lengths of 3 meter or less have little effect on
  the pulse response. Installations with over 3 meter of tubing must be tested under actual operating conditions. Tubing with
  Ø 6 mm is recommended for all installations
- Installation/maintenance instructions are included with each tank system
- Spare valves and spare parts kits are available

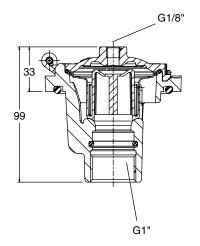
# SEPARATE / SPARE POWER PULSE VALVES

FEATURES - (same as for the tank system)

**DIMENSIONS** (mm), **WEIGHT** (kg)









# **SPECIFICATIONS**

pipe size	catalogue number weight		
(G) Female threaded connection (ISO 228/1)			
1"	E353A231	0,428	

#### **SPARE PARTS KITS**

designation	spare parts kit no.	
Remote operated valve	C139420	

60062GB-2013/R01 Availability, design and specifications are subject to change without notice. All rights reserved

青岛秉诚自动化设备有限公司 地址:中国·青岛市重庆南路99号海尔云街甲3号楼7F All leaflets are available on: www.asconumatics.eu



# **OPTIONS**

- Special customised executions
- Waterproof enclosures with embedded screw terminal coil according to protection class IP67, CEE 10
- Explosion proof solenoids for hazardous locations according to "ATEX" and national standards
- Separate Quick Mount clamps for outlet connection; kit number: C132-679

#### **INSTALLATION**

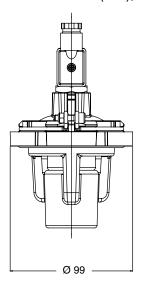
- The tank system can be mounted in any position without affecting operation using the brackets
- Pipe connection identifier is: G = according to ISO 228/1 or Ø for other outlet connections
- For Quick Mount types tightness is achieved by the O-ring sealing on the pipe (1" = Ø33,2 to 34,2) according to ISO 4200
- Installation/maintenance instructions and declaration of conformity are included with each tank system
- Spare valves, spare parts kits and coils are available

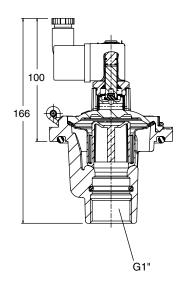
# SEPARATE / SPARE POWER PULSE VALVES

FEATURES - (same as for the tank system)

**DIMENSIONS** (mm), **WEIGHT** (kg)









# **SPECIFICATIONS**

pipe size	pipe catalogue number		
(G) Female threaded connection (ISO 228/1)			
1"	SC E353A237	0,558	

# **SPARE PARTS KITS**

designation	spare parts kit no.	
Solenoid operated valve (~/=)	C139417	

60062GB-2016/R01 Availability, design and specifications are subject to change without notice. All rights reserved

传真:(86-532)585-10-365 Email:sales@bechinas.com